# **German Corporate Conference 2024**

Frankfurt, 16 January 2024

Karsten Hoeldtke, Head of Investor Relations

Kevin Rippler, Junior Investor Relations Manager

### Disclaimer

This presentation is for information purposes only, and does not constitute an offer, or a solicitation of an offer to purchase, sell or subscribe to securities or other financial instruments. It is not intended to provide the basis for any evaluation of securities or other financial instruments and is not, and should not be considered as, investment advice or a recommendation that any person should purchase, sell or subscribe to securities or other financial instruments.

This presentation may contain certain forward-looking statements relating to the business and financial performance including the result of Porsche Automobil Holding SE ("Company") and its shareholdings and/or the industry in which the Company and/or its shareholdings operate.

The forward-looking statements, including assumptions and views of the Company or from third party sources (together the "Expectations"), are subject to risks including, but not limited to those described in financial publications and other publications of the Company. Actual events may differ significantly from any Expectations due to a number of factors. There is no guarantee that the Expectations are current, correct and complete nor that the forward-looking statements will prove accurate in the future. There is no obligation to update the forward-looking statements. It is noted that no reliance shall be placed on these forward-looking statements.

Neither the delivery of this presentation nor any further discussions of representatives of the Company with any of the recipients hereof shall, under any circumstances, create any implication that there has been no change in the affairs of the Company and/or its shareholdings.

This presentation may include supplemental financial measures which are or may be non-GAAP financial or operative measures. These measures should not be viewed in isolation

as alternatives to financial measures presented in accordance with IFRS. Other companies that disclose similarly titled measures may calculate them differently. Not all measures included in this presentation have been audited and certain measures may also deviate substantially from information in the financial publications of the Company and, thus, may not be fully comparable to such publications.

No representation or warranty is given as to the currency, correctness or completeness of the information contained in this presentation and no liability, other than liability for gross negligence and intent or for damages resulting from injury to life, limb or health, which are caused by negligence, is assumed, either expressly or impliedly.

Video and audio taping is not permitted. This presentation may not, at any time, be reproduced, distributed or published (in whole or in part) without prior written consent of the Company.

## Agenda

<b>1</b>	<b>2</b>	<b>3</b>
Why Porsche SE	Q3 Highlights	Portfolio Performance
<b>4</b>	5	<b>6</b>
Corporate Strategy	ESG	Outlook

## Six reasons why to invest in Porsche SE

### Strong core investments with valuable brands

- Volkswagen Group as one of the world's leading manufacturer with strong brands such as VW, Škoda, Audi, Lamborghini, Bentley, SEAT/CUPRA and Ducati
- > Porsche AG as an iconic luxury brand

### Stable and sustainable dividend payer

- Reliable dividend development in the short and long-term
- Additional second strong dividend inflow from Porsche AG

# Value-creating investment strategy and management of our portfolio

- Unique positioning as investor with one-of-a-kind network to access and evaluate investment opportunities in the mobility and industrial technology ecosystem
- Partnerships and cooperations with leading global investment experts to identify future megatrends

#### **Holding Discount**

PORSCHE SE

Driving

sustainable value

- Porsche SE offers indirect exposure to Volkswagen AG and Porsche AG at a discount
- Current holding discount as of 31.12.2023 is c. 39% vs historical average of c. 32%<sup>1)</sup>

## Stronger resilience of PSE through diversification

- > Acquisition of 12.5 % stake in Porsche AG
- > Further portfolio investments

## Engaging shareholder in core investments and experienced management team

- Major shareholder of Volkswagen AG
- Dedicated management team with proven track record in the automotive industry

## Agenda

<b>1</b>	<b>2</b>	<b>3</b>
Why Porsche SE	Q3 Highlights	Portfolio Performance
		<b>^</b>
<b>4</b>	5	<b>6</b>
Corporate Strategy	ESG	Outlook

## **Porsche SE – Q3 Highlights**

Торіс	Message		
Net liquidity	<ul> <li>Net liquidity improves to minus 5.8 billion euro, as at 30 September 2023</li> </ul>		
	<ul> <li>Cash inflows of around 500 million euro in 2<sup>nd</sup> half of 2023 related to tax matters significantly strengthen Porsche SE's liquidity position</li> </ul>		
	<ul> <li>Net liquidity as at 31 December 2023 expected to be in the upper half of the forecast range</li> </ul>		
Group result after tax	<ul> <li>Porsche SE achieves group result after tax of 3.8 billion euro in the first nine months</li> </ul>		
	<ul> <li>Group result after tax for the fiscal year 2023 expected to be in the lower half of the forecast range</li> </ul>		

PORSCHE SE

Q1-Q3 Facts & Key Figures

# € 3.8 bn

# € -5.8 bn

**GROUP RESULT AFTER TAX** 

NET LIQUIDITY

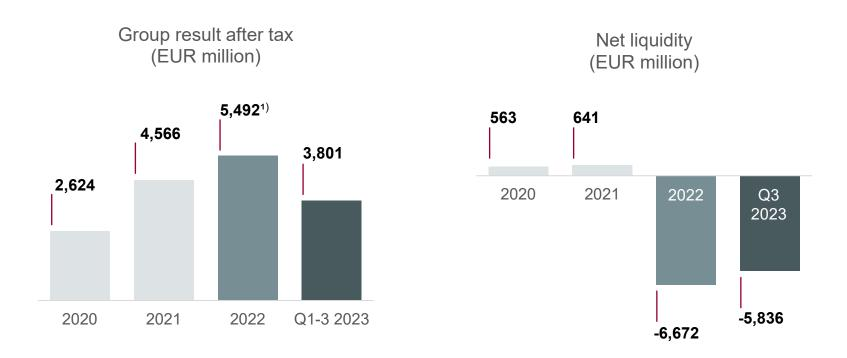
€ 23.1 bn

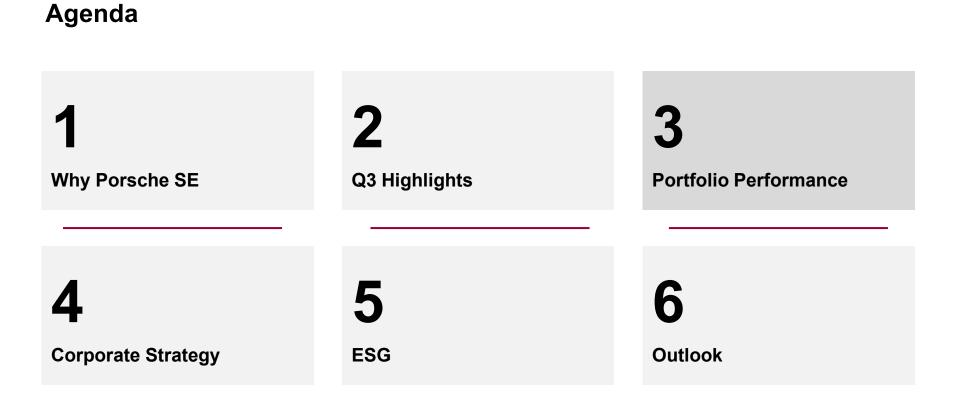
% 39

NET ASSET VALUE<sup>1)</sup>

HOLDING DISCOUNT<sup>1)</sup>

## Key figures: Solid performance in Q3 - on track to achieve annual targets





## Investments – current portfolio with two investment categories

### **Core investments**

 Return on investment through value appreciation and dividend inflows

### **Portfolio investments**

 Return on investment through value appreciation during holding period

### VOLKSWAGEN GROUP



Ordinary capital 53.3 %

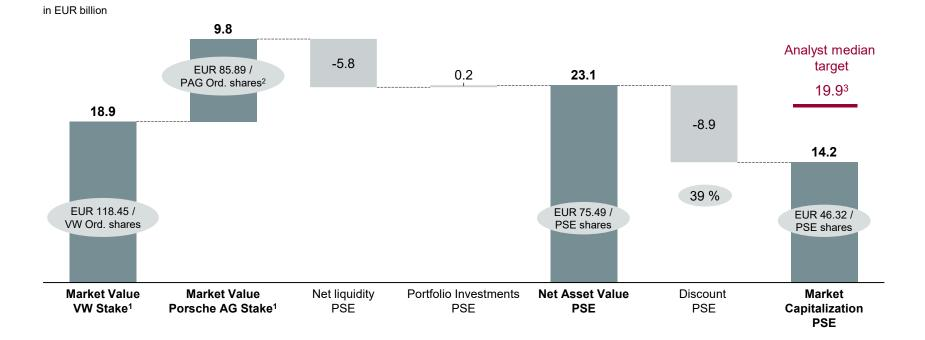
31.9 % of total capital

Ordinary capital 25 % plus one ordinary share

12.5 % of total capital



## Porsche SE shares are trading at a 39% discount to Net Asset Value



Share Prices: as of 31 December 2023, VW ordinary shares EUR 118.45, VW preference shares EUR 111.80, Porsche AG preference shares EUR 79.90, Porsche SE EUR 46.32; net liquidity and portfolio investments as of 30 September 12023; <sup>1</sup> PSE-share of VW 31.9 %, Porsche AG 12.5 % <sup>2</sup> Share price ordinary shares = share price preference shares incl. 7.5 % premium <sup>3</sup> EUR 65.00 median target price by 15 analysts (source: Refinitiv, 31 December 2023)

## Porsche SE shares are trading significantly below Net Asset Value

# Analysts have identified potential reasons for the discount to its Net Asset Value...

> High concentration of investments in terms of number and industries

> The net debt position is limiting Porsche SE's dividend paying capability

# ... but we are pro-actively addressing these concerns, aiming to decrease the discount

- With the acquisition of shares in Porsche AG, Porsche SE has added another strong asset to its portfolio
- > Establish partnerships to increase dealflow for promising growth companies with value-generating potential
- > Porsche SE has been a reliable dividend payer historically
- Significant progress regarding the reduction of debt position

 Market valuation reflects potential liabilities from legal issues  There are favorable developments in the legal issues based on some recent judgements, e.g., model case proceedings in Celle (regarding increase of investment in VW AG) and in Stuttgart (Diesel issue)

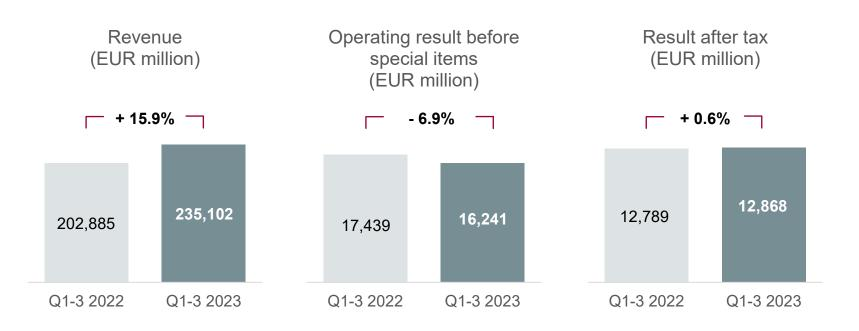
## Holding discount to NAV is significantly above the historical average

**Relative Discount** 



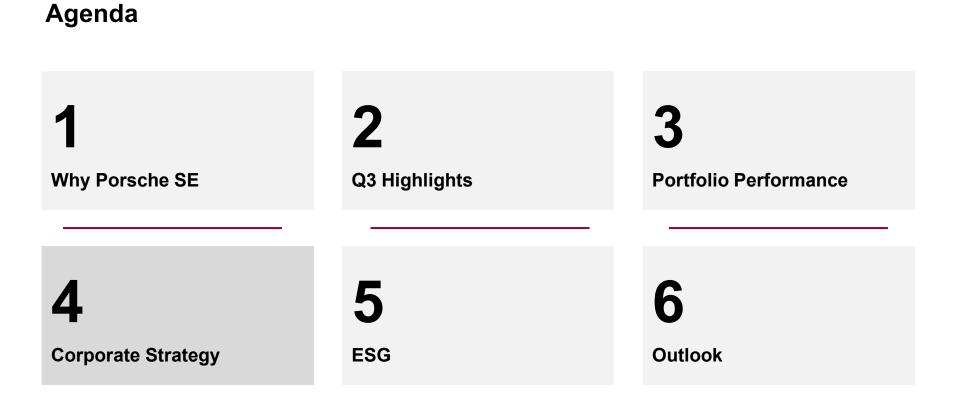
Current holding discount as of 31.12.2023 is c. 39% vs historical average of c. 32%<sup>1</sup>

## Performance of Volkswagen Group Q1-3 2023

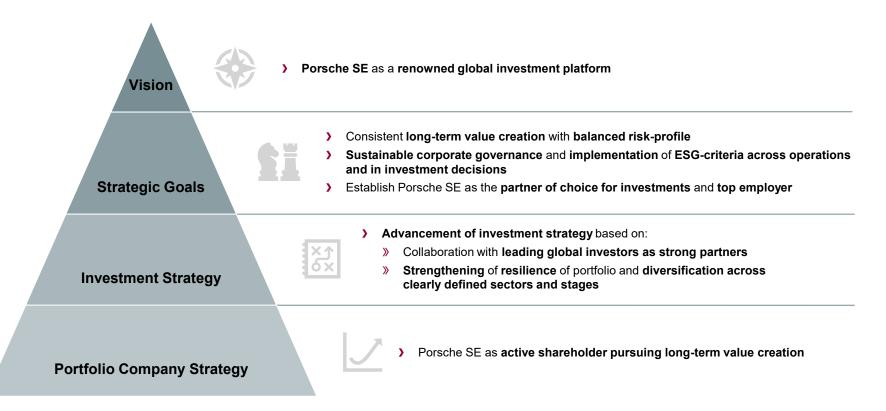


## Performance of Porsche AG Q1-3 2023





## Key pillars of Porsche SE corporate strategy



## Strategic roadmap of Porsche SE



### Status Quo

- > Historically mainly focused on the investment in Volkswagen
- > Strong addition to core investment segment with acquisition of minority stake in Porsche AG
- > Disciplined investments in the portfolio segment

#### **Near-term targets**

- Consistent long-term value creation for shareholders and significant reduction of outstanding debt
- Main emphasis on an active portfolio management and evolutionary growth of our investment portfolio
- Leveraging strong platform for further portfolio investments towards broader sector and investment stage diversification
- > Selective review of opportunities for potential further core investments
- Optimization of the capital market positioning of Porsche SE



#### Longer-term targets

- Scaling of Porsche SE's investment platform and expansion of investment activity after significant reduction of debt
- Further diversification and balancing of risk/return profile of Porsche SE
- > Evaluation of potential asset re-allocation between core investments and portfolio investments segment possible

### Investment approach and sector focus

- > Sector focus in mobility and industrial technology and expansion towards connectivity and sustainability
- > Vertical integration (up/downstream) and horizontal (connectivity and sustainability)
- > Targeted growth together with renowned partners
- > Access and leverage of the specialized sector competencies of partners

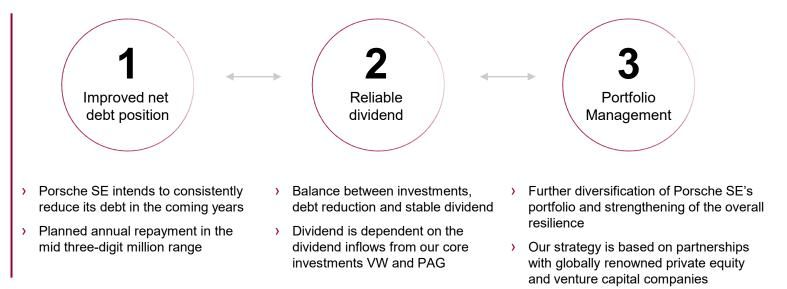
- > Further diversification of Porsche SE's portfolio investments and strengthening of the overall resilience
- Focus on direct investments and fund partnerships with dedicated fund investments in Private Equity and Venture Capital funds

## Finance strategy as a key value driver

Cornerstones of Finance strategy

- > Maintain robust financial profile
- > Secure financial independence
  - > Support portfolio growth strategy

### Balancing Out Key value drivers



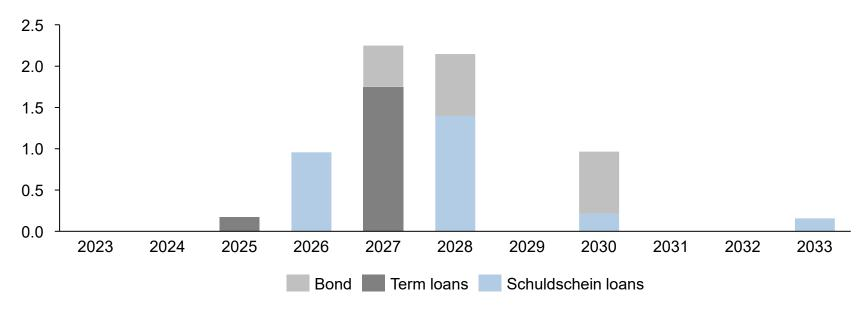
# Porsche SE's landmark refinancing transactions underscore its outstanding reputation in the debt capital markets

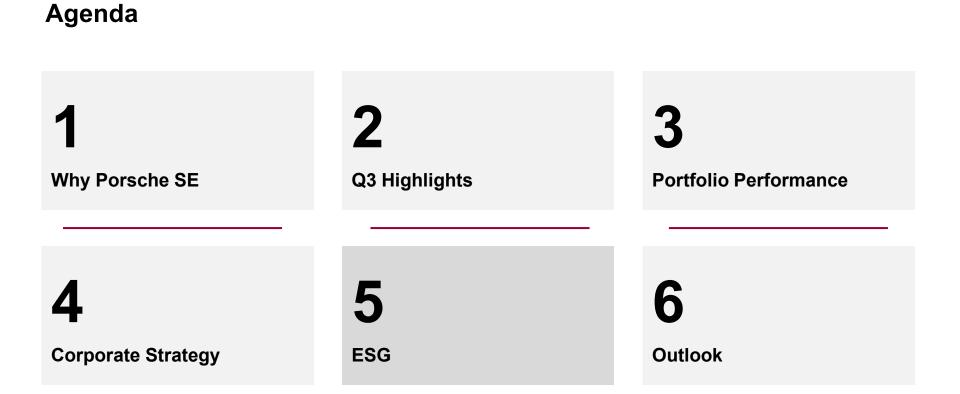


Take-out financing volume 4.7 bn. EUR within approx. 4 months

# The financing profile is broadly diversified in terms of maturities and investor groups as a result of the take-out-refinancing activities

**Financial liabilities - maturity profile as of 31 October 2023** (in EUR billion)





## ESG as integral part of Porsche SE's governance elements and its strategy



### ESG at the holding level

- Transparent sustainability information in the annual report included and Code of Conduct implemented
- > Designation of an ESG expert on the supervisory board
- Variable remuneration of the board of management supplemented by individual ESG targets
- ESG forms an important part of the investment selection (e.g., PTV or ABB e-mobility) and in our due diligence (external audits)

### ESG at the level of our investments

- Separate, decentralized ESG strategies, especially at the level of our core investments Volkswagen AG and Porsche AG
- > We strongly support our portfolio companies on ESG aspects, although there are limitations for Porsche SE as there is no controlling interest in any portfolio company

## ISS ESG Prime status awarded in 2023

### Enhanced board's responsibility for ESG



### ESG at the holding level

- The ESG performance of Porsche SE Group was awarded Prime status by ISS ESG
- > Porsche SE Group is rated "C+" in the first decile

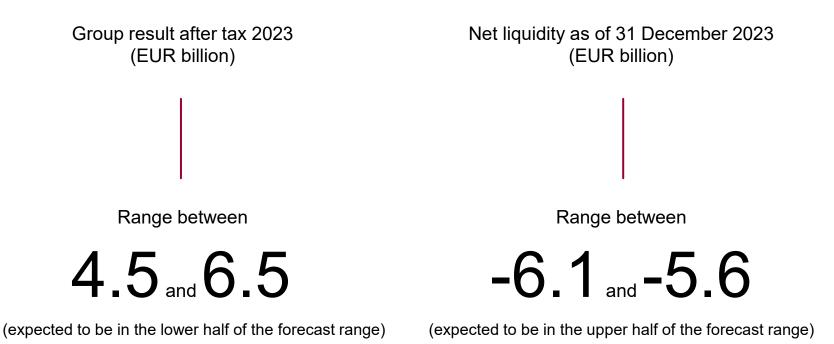


Board of management



Agenda		
	<b>2</b> Q3 Highlights	<b>3</b> Portfolio Performance
	5 ESG	<b>6</b> Outlook

### **Outlook for the fiscal year 2023**



27

### **Contact Information – Investor Relations**

### Karsten Hoeldtke

Head of Investor Relations +49 (0) 711 911-11023 karsten.hoeldtke@porsche-se.com

### **Kevin Rippler**

Junior Investor Relations Manager +49 (0) 711 911-11041 kevin.rippler@porsche-se.com

# Appendix

# German Corporate Conference 2024

## Porsche SE shareholder structure and key facts

PORSCHE SE



(100 % Porsche/Piëch family – unlisted)



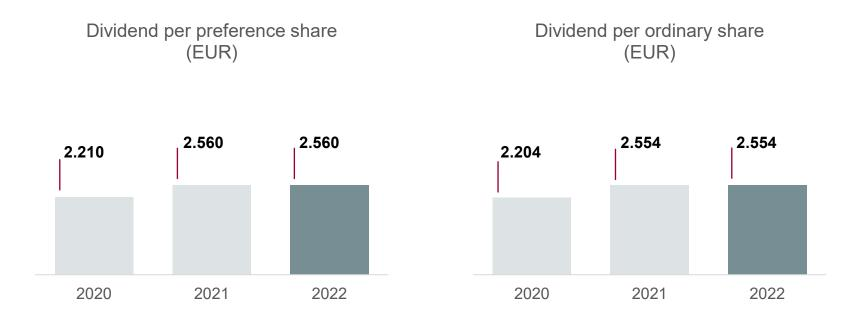
(100 % free float)

Stock listing	DAX40
Location	Stuttgart, Germany
Sector focus	Mobility and Industrial Technology

## **Supervisory Board and Executive Board**



## **Dividend Development**



## **Overview Portfolio Investments (1/3)**

Investment	Country	Year	Description
<b>E-mobility</b>	•	2023	<ul> <li>ABB E-mobility is one of the world's leading suppliers of charging solutions for electric vehicles</li> <li>With over 50,000 DC fast chargers sold, the company has the largest installed base of fast chargers in the market</li> </ul>
AEVA		2018	<ul> <li>AEVA develops LiDAR (light detection and ranging) sensors for environmental perception</li> <li>Since March 2021 AEVA is listed on the New York Stock Exchange</li> </ul>
<b>AURORA</b> LABS	\$	2020	<ul> <li>Aurora Labs is a provider of remote software management, remote diagnostics and over-the-air updates</li> <li>Using its machine learning-based technology, the software can detect errors in the source code</li> </ul>
celestial A!		2023	<ul> <li>Celestial AI develops a technology for optical data transmission between compute processors and memory modules</li> <li>The technology can significantly increase the AI workload efficiency of data centers</li> </ul>
DTCP Growth Equity III		2023	<ul> <li>Investment fund of the third generation of DTCP's Growth Equity investment strategy</li> <li>The fund focuses on companies in the cloud-based enterprise software sector</li> </ul>

### **Overview Portfolio Investments (2/3)**

Investment	Country	Year	Description	
<b>European Transport</b> Solutions ("ETS")	=	2017	<ul> <li>ETS is a holding company with investments in the field of traffic management solutions and logistics software</li> <li>ETS was founded in 2022 following the sale of PTV Planung Transport Verkehr GmbH by Porsche SE to Bridgepoint</li> </ul>	
ETHERNOVIA		2023	<ul> <li>Ethernovia develops ethernet technology based on advanced semiconductor processes for in-vehicle data transmission</li> <li>The technology allows for higher transmission rates, improved energy efficiency and additional safety features</li> </ul>	
INRIX		2014	<ul> <li>INRIX is a global provider of real-time traffic data, for which INRIX draws on an extensive network of data sources</li> <li>The cloud-based INRIX IQ software applications also offer customers the opportunity to analyze the data in a simple and targeted manner</li> </ul>	
isar aerospace /		2021	<ul> <li>Isar Aerospace develops launch vehicles for the transportation of satellites</li> <li>Compared to existing launch vehicles, cost advantages are achieved particularly through a high degree of vertical integration, innovative technologies and a high degree of automation in the rocket production process</li> </ul>	
Markforged		2017	<ul> <li>Markforged manufactures 3D printing solutions for industrial users, offering materials ranging from carbon fiber reinforced plastic to metal</li> <li>Since July 2021 Markforged is listed on the New York Stock Exchange</li> </ul>	

### **Overview Portfolio Investments (3/3)**

Investment	Country	Year	Description	
<b>protean</b> Tecs	\$	2022	<ul> <li>proteanTecs' technology enables the function and performance monitoring of semiconductors over their entire life cycle</li> <li>The technology can be used to increase the quality and reliability of new semiconductor generations and extend their lifespan</li> </ul>	
<b>QUANTUM</b> MOTION		2023	<ul> <li>Quantum Motion Technologies is developing quantum computers based on the so-called "silicon electron spin approach"</li> <li>This approach enables a significantly more compact system with which quantum computers can be implemented on a microchip in the future</li> </ul>	
SEURAT		2017	<ul> <li>Seurat Technologies is developing a novel technology in 3D printing which enables a significant increase in the speed of 3D metal printing</li> <li>Seurat thus promotes the use of 3D-printed components in small-series production</li> </ul>	
	*	2022	<ul> <li>Xanadu is one of the world's leading quantum computing hard- and software companies</li> <li>Xanadu uses a photonics technology approach which offers considerable advantages in scaling compute power as well as its commercialization</li> </ul>	

### Pending legal disputes of Porsche SE\*

Porsche SE (PSE) considers the actions to be inadmissible in part, but in any case to be without merit.

### Increase of the investment in Volkswagen AG

Alleged damage claims based on alleged market manipulation and alleged inaccurate information in connection with PSE's increase of the investment in Volkswagen AG (VW)

# Higher Regional Court of Celle\*

- Model case proceeding (KapMuG)
- Amount in dispute: about €5.4 billion\*\*
- All claims raised by plaintiffs in initial proceedings rejected by Higher Regional Court of Celle on 30 September 2022
- Decision not final; appeals pending before Federal Court

# Higher Regional Court of Stuttgart\*

- Amount in dispute: about US\$ 195 million
- Lawsuits in Germany and England respectively
- The Higher Regional Court of Stuttgart considers which court (Stuttgart or London) is the court first seized

### **Diesel issue**

Alleged damage claims based on alleged nonfeasance respectively alleged incorrect capital market information in connection with the diesel issue

### **Initial proceedings**

- > 200 initial proceedings
- Amount in dispute: about €929 million\*\*
- A number of the proceedings are suspended with reference to the model case proceedings in Stuttgart and/or Braunschweig

### Model case proceedings

### Stuttgart

- Directed against PSE only
- Ruling by Higher Regional Court of Stuttgart on 29 March 2023: if ruling becomes binding, all claims against PSE are likely to be rejected
- Decision not final; appeals pending before Federal Court

### Braunschweig

- Involving VW and PSE
- Proceeding is currently limited to common questions with respect to VW, not PSE
- Interrogations of numerous persons commenced in autumn of 2023 and will be resumed